D400
Undercounter
Dishwasher

Technical Specifications





D400

Compact, front loading and with simple two button controls for effortless, consistently clean results, the D400 is the perfect dishwasher for where space is limited.

The D400 is an easy to operate dishwasher with a 400 x 400mm basket that holds 9 full-sized plates. With its two, three and 5 minute wash cycles, this machine is capable of cleaning up to 360 plates per hour.

The digital LCD display accurately shows the temperature of the wash tank and rinse boiler, re-assuring the operator that it is up to temperature and fully sanitising during the wash cycle.

With intuitive colour coded lighting and universally recognised symbols, this machine is incredibly easy to use, plus features performance enhancing customisations through its advanced settings modes. Additionally, its clever software constantly monitors wash cycles, temperatures, chemical usage and any errors giving valuable data which is used to improve operational e iciencies.

The D400 comes as standard with a gravity drain, which is suitable in instances where the machine is above the waste outlet. The optional drain pump (D400P) is essential where the drainage is either higher than the machines waste outlet, or has to be pumped to a stand pipe.



Warewashing made simple:



Locally manufactured

Our machines are Made in Britain (Staffordshire) meaning shorter lead times on delivery, parts and support.



2, 3 and 5 Minute Cycle Time

The D500 2, 3 and 5 minute cycle allows for maximum output without compromising wash quality.



LCD Display

The D400 enhances user functionality by displaying rinse and wash tank temperatures.



Advanced Customer Features

Adjust rinse aid and detergent settings and priming of chemical pumps.



Colour Coded Display

Amber flashing - Machine heating Blue - Machine in cycle Green - Machine ready



Operational Data monitoring

Our machine constantly measures all cycles, heating and errors providing useful data for improving efficiencies.

Machine Features:

400mm x 400mm	Built-in	Energy saving standby mode	Removable
basket	chemical pumps		basket guides
Dual wash filter system	Temperature interlock - guarantees hot rinse	Assisted self-clean	Noise reducing double skinned door

Hydraulic specifications	D400	
Water supply connection	G3/4" (3/4" BSP)	
Minimum allowed supply water pressure	2.0 bar	
Required water flow rate	11 L/min	
Minimum incoming water temperature	4°C	
Maximum incoming water temperature	55°C	
Gravity drain height (from machine base)	40 mm	
(Optional) Pumped drain height (from machine base)	540 mm	
Drain size	Ø40 mm	
Electrical specifiations		
Standard Set-up		
Amps Required	13A (1 phase)	
Standard Operating Voltage	220-240V / 1N~ / 50Hz	
Total Connected Load	2.85kW	
Optional Set-up		
Amps Required	13A (3 phase)*	
Standard Operating Voltage	380-415V / 3N-/50Hz	
Total Connected Load	6.58kW	
Optional Set-up		
Amps Required	30A (1 phase)*	
Standard Operating Voltage	220-240V / 1N~ / 50Hz	
Total Connected Load	6.58kW	
Performance		
Wash tank element	2.00kW	
Rinse tank element	2.60kW	
Wash tank capacity	9.77 litres	
Rinse tank capacity	6.5 litres	
Rinse water consumption at 3 bar	3.00 L/cycle	
Theoretical maximum racks/hours	30	
Wash tank temperature	55°C	
Rinse tank temperature	82°C	
Wash pump power	0.25 kW	

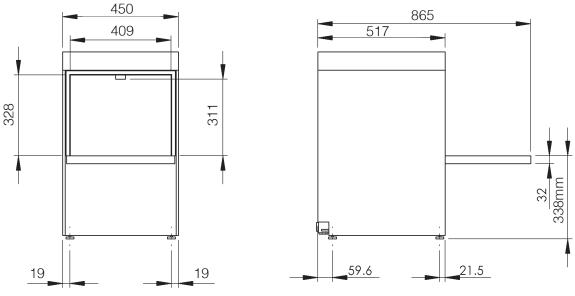
Please Note: D400P Specification as above.

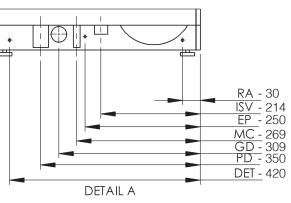
Rinse pump power

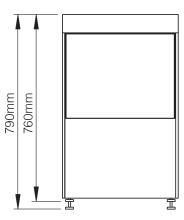
N/A

^{*}Optional Electrical Configurations : An optional 13amp 3ph or 30amp 1ph configuration is available on all 400 models at an additional price.

Mechanical Specifications



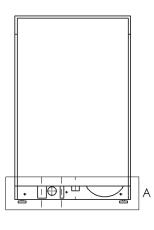




Additional Info:

Wash water temperature 55°C
Dish Washer rinse tempurature 82°C

Noise level Under 70dB
Empty weight 33.5kg
Fully Loaded weight 50kg
Packed weight 43.2kg



Dimensions (mm):

450 (W) x 760 (H) (790 max) x 517 (D)

Description	Symbol	Radius from machine (m)
Rinse aid tube	RA	3
Inlet solenoid value	ISV	1.8
Mains electrical cable	EC	1.3
Gravity waste water outlet	GD	1.5
Pumped waste water outlet	PD	1.5
Equipotential bonding stud	EP	-
Detergent tube	DET	3

Please Note: All dimensions in mm

